



CLUTCH / IGNITION X-POWER YAMAHA YZ 250

PROTEZIONE FRIZIONE / ACCENSIONE X-POWER YAMAHA YZ 250






To mount the X-Power cluthc cover, begin by unscrewing the brake pedal bolt (E).

Per facilitare il montaggio del X-Power, togliere il pedale svitando la vite (E).



Remove the five OEM bolts. Then install the X-Power ignition cover (B) using the four included bolts (D) and three bushings (C). Torque the bolts to the OEM suggested torque settings as indicated in your owner's manual.

Rimuovere le cinque viti originali. Montare la protezione accensione X-Power (B) con le viti (D) e le boccole (C). Coppia di chiusura come riportato su manuale moto.



Remove the four OEM clutch cover bolts as indicated in the image. Attach the X-Power cover (A) using the four OEM bolts and four bushings (C). Torque the bolts to the OEM suggested torque settings as indicated in your owner's manual. Then, re-connect the rear brake pedal by re-inserting the brake pedal bolt (E) and then torque to the OEM suggested torque settings as indicated in you owner's manual.

Montare la protezione frizione X-Power (A) con le viti originali e le boccole (C) in dotazione. Coppia di chiusura come riportato su manuale moto. Riposizionare il pedale e rimettere la vite (E).

WARNING!

Use Acerbis' products at your own risk. Check the safety of your device before you ride. Be sure that you follow the instructions for installing the Acerbis' products. Do not ride if there is missing or damaged hardware. If this is the case, take the item immediately back to your dealer. Make sure the throttle and other controls are free every time you ride. Not following these instructions and warnings could lead to interference with the controls, loss of control, and accidents. Acerbis recommends that installation must be done by a licensed mechanic and that only Acerbis' original parts are used during installation. Acerbis makes no guarantees or representations, express or implied, regarding the fitment of its product for any particular purpose. Acerbis makes no guarantees or representations, express or implied, regarding the extent to which its products protect individuals or property from injury or death or damage.

EUROPE

ACERBIS ITALIA S.P.A. VIA SERIO, 37 24021 ALBINO (BG) ITALY

U.S.A.

ACERBIS U.S.A. INC. MAIL P.O. BOX 2030 SUN VALLEY, ID 83353 SHIP 110 LINDAY CIRCLE KETCHUM, ID 83340 U.S.A.

UNITED KINGDOM

ACERBIS U.K LTD UNIT 2 LUTON ENTERPRISE PARK SUNDON PARK ROAD LUTON, BEDFORDSHIRE LU3 3GU GREAT BRITAIN